TREMBLANT



1415 SQ.FT.



3-4 BEDROOMS



2.5 BATHROOMS



MAIN FLOOR **680 SQ.FT.**

UPPER FLOOR **735 SQ.FT.**

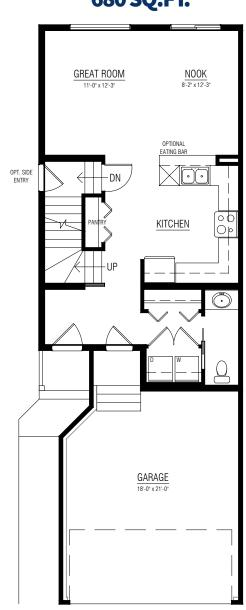
OTHER **ELEVATIONS**









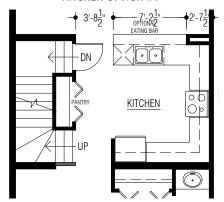




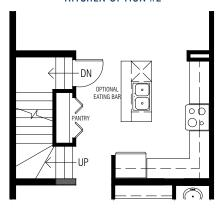


MAIN FLOOR OPTIONS

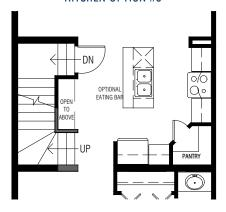
KITCHEN OPTION #1



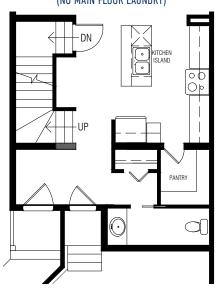
KITCHEN OPTION #2



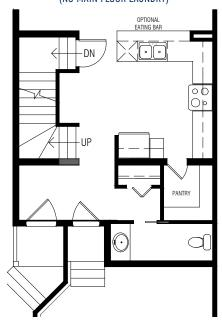
KITCHEN OPTION #3



ALTERNATE KITCHEN LAYOUT W/ISLAND & WALK-IN PANTRY 684 SQ.FT. (NO MAIN FLOOR LAUNDRY)



ALTERNATE KITCHEN LAYOUT W/PENINSULA & WALK-IN PANTRY 684 SQ.FT. (NO MAIN FLOOR LAUNDRY)



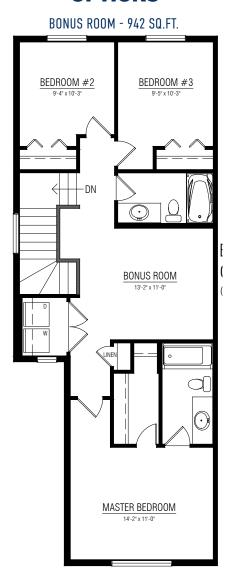
BOX-OUT FRONT ENTRY OPTION +14 SQ.FT.





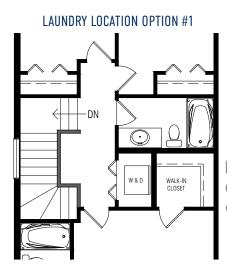
MAIN FLOOR LAYOUT B - **OPTIONS** -

MAIN FLOOR LAYOUT B **GREAT ROOM** NOOK 8'-2" x 12'-3' 11'-0" x 12'-3" OPTIONAL EATING BAR · DN • [[•] 00 KITCHEN Oþ GARAGE 18'-0" x 21'-0"



BEDROOM #2 9-4" x 10-3" BEDROOM #3 9-5" x 10-3" BEDROOM #3 D | UINEN

MASTER BEDROOM



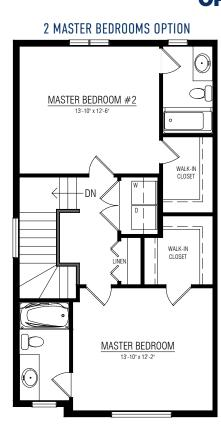


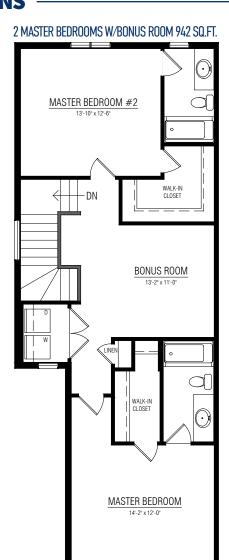
SECOND FLOOR OPTIONS

DOUBLE MASTER BEDROOM — OPTIONS —

BONUS ROOM - 848 SQ.FT. WITH STANDARD MAIN FLOOR ONLY









DEVELOPMENT (7/ 02 FT

BASEMENT SUITE **DEVELOPMENT**562 SQ.FT.

